ASEAN STRATEGIC ACTION PLAN FOR SME DEVELOPMENT 2016-2025



one identity one community



ASEAN Strategic Action Plan for SME Development 2016-2025

The Association of Southeast Asian Nations (ASEAN) was established on 8 August 1967. The Member States of the Association are Brunei Darussalam, Cambodia, Indonesia, Lao PDR, Malaysia, Myanmar, Philippines, Singapore, Thailand and Viet Nam. The ASEAN Secretariat is based in Jakarta, Indonesia.

For inquiries, contact: The ASEAN Secretariat Community Relations Division 70A Jalan Sisingamangaraja Jakarta 12110, Indonesia

Phone : (62 21) 724-3372, 726-2991 Fax : (62 21) 739-8234, 724-3504

E-mail : public@asean.org

Catalogue-in-Publication Data

ASEAN Strategic Action Plan for SME Development 2016-2025 Jakarta: ASEAN Secretariat, July 2019

338.6459

1. ASEAN - Small Medium Enterprises

2. Economics - Industries

ISBN 978-602-0980-58-4

First published: November 2015 1st Reprint: July 2019

ASEAN: A Community of Opportunities for All

General information on ASEAN appears online at the ASEAN Website: www.asean.org

The text of this publication may be freely quoted or reprinted, provided proper acknowledgement is given and a copy containing the reprinted material is sent to Community Relations Division of the ASEAN Secretariat, Jakarta

Copyright Association of Southeast Asian Nations (ASEAN) 2019. All rights reserved

TABLE OF CONTENTS

IN	ITRO	DUC	TION	1
	1.1.	Back	ground	1
		1.1.1	.Micro, Small, and Medium Enterprises (MSMEs) in ASEAN	1
		1.1.2	.Time-Bound Priority of Actions and Pathways	2
		1.1.3	.Key Activities of the ASEAN SME Working Group	3
	1.2.	Obje	ctives of the Action Plan	3
	1.3.	Struc	ture of the Post-2015 SAP SMED	4
٧	ISION	N AN	D GOALS	6
	2.1.	Visio	n and Mission Statement	6
	2.2.	Strat	egic Goals and Desired Outcomes	6
	2.3.	KPIs		7
	2.4.	Actio	ns for Strategic Goals	8
		A)	Promote Productivity, Technology and Innovation	8
		B)	Increase Access to Finance	9
		C)	Enhance Market Access and Internationalisation	10
		D)	Enhance Policy and Regulatory Environment	10
		E)	Promote Entrepreneurship and Human Capital Development	11
۱N	IPLE	MEN	ITATION	12
	3.1.	Imple	ementation of Action Lines	12
	3.2.	Moni	toring and Evaluation	14
Α	PPE	NDIX	A.	16
	Defi	nition	s of MSMEs in ASEAN Member States	16
Α	PPE	NDIX	В.	19
	List	of A	ction Lines (Projects) for each Action under the Strategic Goals	19
		Strat	egic Goal A) Promote Productivity, Technology and Innovation	19
		Strate	egic Goal B) Increase Access to Finance	23

Strategic Goal C) Enhance Market Access and Internationalization	26
Strategic Goal D) Enhance Policy and Regulatory Environment	29
Strategic Goal E) Promote Entrepreneurship and Human Capital Development	32
APPENDIX C.	34
Cross-cutting Action Lines	34
Updating of the ASEAN SME Service Centre	34
Tax and other financial incentive schemes	34
Strengthening for the Sustainability of Micro enterprises	35

1.1. Background

ASEAN is now at the final phase of the implementation of the ASEAN Economic Community (AEC) Blueprint. Under the third pillar "Equitable Economic Development", the development of small and medium enterprises (SMEs) is highlighted where the progress of SMEs is key towards narrowing the development gap.



The establishment of the AEC, expected by the end of 2015, involves initiatives for regional economic

integration. Work to deepen both internal and external integration will continue to evolve beyond 2015. It is anticipated that the enhanced movement of goods, services, investment, capital and skilled labour will attract investment and enhance economic activities in ASEAN. While this will open up new opportunities, at the same time, such benefits of integration must also be fully recognized by SMEs in the ASEAN region.

1.1.1. Micro, Small, and Medium Enterprises (MSMEs) in ASEAN

As part of the drive towards equitable economic development, Micro, Small and Medium Enterprises (MSMEs) are of key importance due to the sector's economic dominance in terms of its share of total establishments (between 88.8% and 99.9%) and its share of total employment (between 51.7% and 97.2%). In contrast to this, its share of total exports remains small (between 10.0% and 29.9%) (Figure 1-1). 'Micro' enterprises constitute a substantial number of enterprises in the ASEAN Member States (AMS). However, definitions of micro, small and medium enterprises (MSMEs) vary among AMS. Furthermore, the data availability is limited and is fully available only in a few countries. (These figures are based on data collected under the ASEAN SME Policy Index (2014) study, conducted by ERIA, OECD and the ASEAN SME Agencies Working Group (SMEWG)).

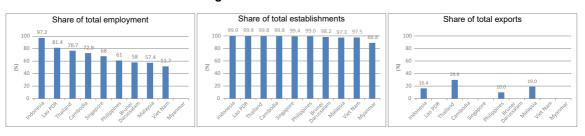


Figure 1-1 Statistics of MSMEs

Source: ASEAN SME Policy Index (2014): The original data is collected from latest country reports where available.

Figure 1-1 above includes micro enterprises. Due to their significant role in the ASEAN economies, the post-2015 plan will incorporate initiatives related to micro enterprises.

(See Appendix A. Definitions of MSMEs in ASEAN Member States)

1.1.2. Time-Bound Priority of Actions and Pathways

The establishment of the AEC is expected to bring benefits to the MSMEs. ASEAN's integration and its openness to the global economy through its free trade agreements (FTAs) will attract investment from multinational corporations (MNCs) or ASEAN's own indigenous, large-scale enterprises, which provide MSMEs with opportunities including those wrought through value-chain integration. On the other hand, this competitive environment requires local MSMEs to enhance their productivity in order to integrate with the regional/global value chains. MSMEs will need to proactively explore opportunities and be able to take advantage of such opportunities. To cope with this competitive environment, ASEAN MSMEs need to take measures based on the time-bound priority of actions under the Plan:

- First five years: To seamlessly integrate with the AEC and the regional value chains;
- Subsequent five years: To become globally competitive, innovative, inclusive and resilient

At the 26th ASEAN Summit in April 2015 in Kuala Lumpur and Langkawi, Malaysia, the importance of strengthening micro enterprises in enhancing MSMEs' competitiveness and resilience was highlighted. The diversity in the definitions and characterisations of MSMEs means that the issues and challenges they face are varied, and one-size-fits-all policy measures cannot be applied. As such, action lines under each of the actions will be implemented through two pathways¹, ensuring that global competitiveness and social inclusion can be realised at the same time:

 Competitive Pathway: Initiatives to enhance the global competitiveness of relatively advanced AMS (i.e. developed AMS, secondary industries, urban areas, medium-size enterprises, etc.) in terms of diversification and innovation (Figure 1-2);



Figure 1-2 Time-Bound Priority of Actions and Pathways

These two pathways come from the "Jakarta Framework" developed by ERIA in 2011.

 Inclusive Pathway: Initiatives to facilitate the transition from the traditional economy (i.e. developing AMS, primary industries, peripheral regions, microto-small enterprises, etc.) through industrialisation to raise incomes.

1.1.3. Key Activities of the ASEAN SME Working Group

The Post-2015 SAP SMED has been developed in consultations with AMS SME policymakers, private sector organisations, academia, dialogue partners and multilateral organisations, with funding support from the AEM-METI Economic and Industrial Cooperation Committee (AMEICC). The following meetings were held::

- · Policy Workshop on 12 September 2014 in Jakarta, Indonesia;
- Public-Private Dialogue on 24 November 2015 in Siem Reap, Cambodia, at the side-lines of the 35th ASEAN SMEWG Meeting; and
- Finalisation Meeting on 18 May 2015 in Bangkok, Thailand, at the side-lines of the 36th ASEAN SMEWG Meeting.

The Post-2015 SAP SMED was completed at the end of June 2015 and presented to the Senior Economic Officials Meeting (SEOM) 3/46 in July 2015. The final version was endorsed by the 47th Meeting of the ASEAN Economic Ministers in August 2015. The Post-2015 SAP SMED will be launched at the 27th ASEAN Summit in November 2015 and its implementation will begin from 1 January 2016.

1.2. Objectives of the Action Plan

Given the diversity of ASEAN MSMEs across the region, and the complexity of issues and challenges they will face, it is critical that the MSMEs policies are strategically relevant, taking into account the time-bound priority of actions.

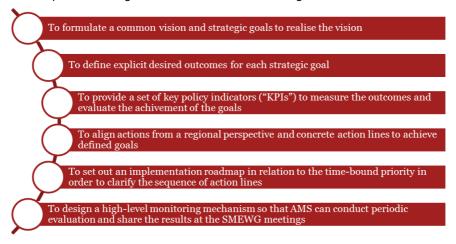
It is also important to design a plan where actions are selected in order to address not only the current issues but also future challenges that ASEAN SMEs and microenterprises would face in the next decade.

For this purpose:

- Action lines under each strategic goal are aligned as part of the implementation roadmap with a view to resolving the current issues (issue-based) and achieving the strategic goals (value-driven) which are to be tracked through key policy indicators (KPIs).
- The action lines should be diverse and well-balanced, and provide opportunities for public-private partnerships in the project design.
- The monitoring and evaluation mechanism is a critical element for the successful implementation of the action lines. For the periodic evaluation of progress towards the strategic goals, the applicable KPIs and other performance indicators should be pre-determined and clearly developed. For

this purpose, a base-line survey should be undertaken to provide comparable data for future years.

For these purposes, and to ensure that co-operative actions generate optimum value over a ten-year period from 2016 to 2025, the post-2015 SAP SMED will serve as a practical implementation guide for the AMS in the following areas:



1.3. Structure of the Post-2015 SAP SMED

The Post-2015 SAP SMED is structured into two parts, namely the Action Plan and the Implementation Roadmap (Figure 1-3).

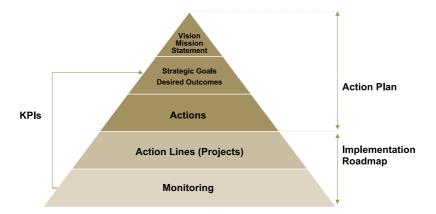


Figure 1-3: Structure of the SME SAP

The Action Plan sets out the common vision of the member countries, and the mission statement, strategic goals and related desired outcomes and actions through which ASEAN realizes the vision.

The Implementation Roadmap aligns concrete action lines in timelines. It sets the basis for the monitoring mechanisms for who, when, and how to manage the progress of the action lines on an on-going basis.

KPIs provide policy indicators to evaluate the achievement of the strategic goals.

2.1. Vision and Mission Statement


The vision of the Action Plan embodies a common aspiration that ASEAN wants to realise in the next decade (Figure 2-1).

The mission statement as endorsed by the ASEAN SMEWG is to express their commitment to promoting MSMEs in the region individually and collectively to realise the vision of globally competitive and innovative MSMEs.

VISION AND GOALS

These are as follows:

Figure 2-1: Vision and Mission Statement



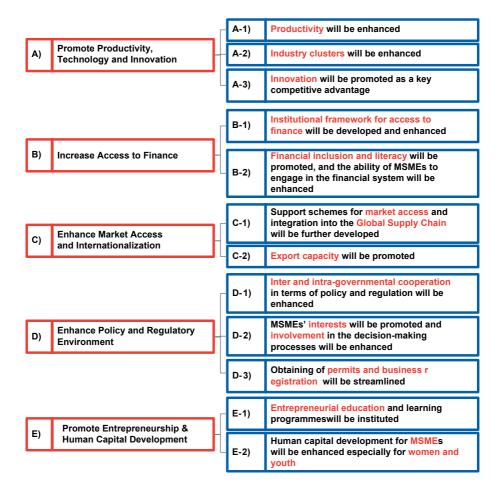
2.2. Strategic Goals and Desired Outcomes

The desired outcomes stipulated by the ASEAN SMEWG are as follows, based on the importance of achieving the strategic goals (Figure 2-2).

Figure 2-2: Strategic Goals and Desired Outcomes

STRATEGIC GOALS

DESIRED OUTCOMES



2.3. KPIs

A set of 10 KPIs has been selected for the Post-2015 SAP SMED as a policy tool to evaluate the achievement of the strategic goals (Figure 2-3).

The results of these KPIs will provide AMS with useful information on the effectiveness of the plan and for the future decision-making.

Figure 2-3: Set of KPIs

	Strategic Goal	KPID	ata Source	Availability	-
Α	Promote Productivity, Technology and	National labor productivity (GDP divided by number of labor)	ADB Data	10 AMSs	
^	Innovation	R&D expenditure (% of GDP)	WB Data	10 AMSs	
В	Increase Access to Finance	Percentage of business loans to SMEs	National Data	6 AMSs	* 1
	Enhance Market Access	Percentage share of SMEs' contribution to national exports	National Data	4 AMSs	*2
С	and Internationalization	Percentage of SMEs with investment overseas	National Data-		* 3
D	Enhance Policy and	Time and cost required to start a business (days)	WB Data	10 AMSs	
D	Regulatory Environment	Cost of business start-up procedures (% of GNI per capita)	WB Data	10 AMSs	
	Promote	Contribution of SMEs to employment	National Data	8 AMSs	* 4
Е	Entrepreneurship & Human Capital	Labor force participation rate, female (% of female population ages 15+)	WB Data	10 AMSs	
	Development	Labor force participation rate for ages 15-24 (youth), total (%)	WB Data1	0 AMSs	

Data for the above KPIs are basically available in all the 10 AMSs from national sources, and multilateral organisations (e.g. Asian Development Bank, World Bank, etc.) except for the following:

- * 1: 'Percentage of business loans to SMEs'

 Data is available for 6 AMS (Indonesia, Malaysia, Myanmar, the Philippines, Singapore and Vietnam).
- * 2: 'Percentage share of SMEs' contribution to total national exports

 Data is available for 4 AMS (Indonesia, Malaysia, Myanmar and Thailand).
- * 3: 'Percentage of SMEs with investment overseas'

 Data availability to be confirmed under a separate survey.
- * 4: 'Contribution of SMEs to employment' (% of workforce employed by SMEs to total national workforce) Data is available for 8 AMS (Indonesia, Lao PDR, Malaysia, Myanmar, the Philippines, Singapore, Thailand and Viet Nam).

A base-line survey at the beginning of the Plan will be undertaken to provide comparable data.

2.4. Actions for Strategic Goals

A) Promote Productivity, Technology and Innovation

Improvements to productivity and technology are considered to be the key drivers to integrate with the production networks of multinational corporations (MNCs) in the region. In addition, MSMEs are considered to perform better when they are allied with other MSMEs or with large enterprises including MNCs. From this perspective, industry clusters would help MSMEs enhance productivity and foster innovation.

Desi	red outcomes	Actions			
	Productivity will be enhanced	A-1-1)	Develop enhanced understanding of relevant productivity measures		
A-1)		A-1-2)	Promote capital investment		
		A-1-3)	Improve production management skills		
A-2)	Industry clusters will be enhanced	A-2-1)	Enhance industrial linkages among SMEs and between SMEs and large enterprises including MNCs		
		A-2-2)	Promote technology and build capabilities to foster industry clustering		
	Innovation will be promoted	A-3-1)	Promote key technology usage and its application to business for innovation		
A-3)	as a key competitive advantage	A-3-2)	Enhance information on innovation support services		
		A-3-3)	Enhance business-academia collaboration		

B) Increase Access to Finance

Access to financing from traditional financial institutions is limited due to the lack of credit information. There is a strong need to enhance MSMEs' financial literacy to make them more aware of financial resources and support programmes available to them. MSMEs need to be encouraged to utilise diversified sources of financing.

	Desired outcomes			Actions		
		Institutional framework for access to finance will be developed and enhanced	B-1-1)	Improve understanding and strengthen conventional financing infrastructure		
В-	-1)		B-1-2)	Improve policy environment and measures to foster alternative financing through increasing availability of diversified sources of private financing		
			B-1-3)	Strengthen export financing facilities		

De	esired outcomes	Actions		
B-2)	Financial inclusion and literacy will be promoted, and the ability of MSMEs to engage in the financial system will be enhanced	B-2-1)	Enhance outreach to promote financial inclusion to increase access to both conventional and alternative financing	

C) Enhance Market Access and Internationalisation

ASEAN enterprises have limited information on how to access markets, and are not well aware of the issues related to international requirements. Lack of technical knowledge prevents these enterprises from participating in the global value chains, and thus SMEs' contribution to exports remains small. Providing information platforms and capacity building programmes can therefore play an important role in enhancing their market access, both from the regional and international perspectives.

De	sired outcomes	Actions			
	Support schemes for market access		Increase information on regional and global market access and opportunities		
C-1)	and integration into the global supply chain will be further developed	C-1-2)	Promote partnership with MNCs/large enterprises to increase market access and opportunities		
0 1)		C-1-3)	Enhance the use of e-commerce		
		C-1-4)	Promote adoption of international standards of quality to facilitate market access		
C-2)	C-2) Export capacity will be promoted		Establish mechanisms to help SMEs increase exports		

D) Enhance Policy and Regulatory Environment

Inter- and intra-governmental cooperation and orchestration of MSMEs development is important for the regional integration. MSMEs policies and regulations that are aligned and applied in AMS would promote synergies at the regional level. MSMEs are not effectively involved in the institutional framework's decision-making process. Collaborative actions should be encouraged. From an administrative perspective, less costly and faster registration processes would facilitate and increase start-ups.

De	sired outcomes	Actions			
D-1)	Inter and intra- governmental cooperation in terms of policy and regulation will be enhanced	D-1-1)	Strengthen the coordination mechanism between public agencies responsible for MSMEs		
D-1)		D-1-2)	Develop strategies to align national MSMEs development strategies with the regional strategies		
D-2)	MSMEs' interests will be promoted and involvement in the decision- making processes will be enhanced	D-2-1)	Advocate and promote MSMEs participation in policy formulation		
D-3)	Obtaining of permits and business registration will be streamlined	D-3-1)	Establish a sound system and streamline permit and registration to enable less costly and faster business formation		

E) Promote Entrepreneurship and Human Capital Development

In a changing environment where global competition is becoming more intense, human capital development is one of the driving forces for MSMEs to succeed. This is especially in respect of business skills and entrepreneurship which the success of determining factors for women and youth to enter the labour market.

De	sired outcomes	Actions			
E-1)	Entrepreneurial education and learning programmes will be instituted	E-1-1)	Promote entrepreneurship education		
E-2)	Human capital development for MSMEs will be enhanced especially for women and youth	E-2-1)	Enhance management and/or technical skills of women and youth entering into the workforce		
,		E-2-2)	Provide a platform to promote and facilitate women's participation in MSMEs		

3.1. Implementation of Action Lines

Once the actions have been formulated for the strategic goals, it is important to determine which action lines should be implemented when, by whom and how under the Implementation Roadmap.

The Implementation Roadmap serves as a suggested regional model which the AMS can further elaborate and fine-tune with concrete action lines according to their specific needs and circumstances.



It is critical to have clarity on the future value to be generated and to identify the sequence of actions that would be most appropriate to resolve the issues faced by the ASEAN MSMEs, and what needs to be done in order to achieve the targets set out by KPIs.

Changing economic environment such as regional integration, industry structure changes, global supply chains are also taken into account in order to determine the priority actions in light of the post-2015 economic outlook for ASEAN.

From the perspective of the current issues and future values, actions lines are formulated in consideration of following essences;

- ✓ Be relevant to the time-bound priority of actions
- ✓ Follow the Competitive Pathway or the Inclusive Pathway
- Be aware of the availability of funding and technical support from other sectoral bodies, dialogue partners, multilateral organizations, etc.
- ✓ Encourage public-private partnership
- ✓ Consider types of measures*

*Types of measures

- 1) Financial Scheme
- 2) Human Capital
- 3) Regional-level Harmonization
- 4) Knowledge Sharing/Networking
- 5) Information and Technology
- 6) Laws and Regulations
- 7) Infrastructure

(See Appendix B. List of Action Lines for each Action under the Strategic Goals and Appendix C. Cross-cutting Action Lines)

Along with the time-bound priority of actions in the first five years (Post Integration Period) and beyond (Global Expansion Period), each individual action line should be plotted in a timeline considering various factors such as:

- ✓ Project Proponents² (Country Champions/dialogue partners/donors)
- ✓ Order and sequence of action lines
- ✓ Required time (short-term ('quick-wins'), medium-term, long-term)
- ✓ Required technical skills
- ✓ Required financial support
- ✓ Types of measures (i.e. Knowledge Sharing, Human Capital, etc.).

At the 35th SMEWG Meeting in Siem Reap, Cambodia in November 2014, the Meeting welcomed expressions of interest from the SMEWG members to serve as the 'Country Champions' for each strategic goal (Table 3-1).

Table 3-1: List of Country Champions

Strategic Goal	Country Champion
Promote Productivity, Technology and Innovation	Thailand, Viet Nam
Increase Access to Finance	Malaysia, Lao PDR
Enhance Market Access and Internationalization	Singapore, Thailand
Enhance Policy and Regulatory Environment	Cambodia, Indonesia
Promote Entrepreneurship and Human Capital Development	Brunei Darussalam, the Philippines, Myanmar

The Country Champions shall take a leading role in initiating and/or coordinating the implementation of action lines based on the agreed timelines, in consultations and subject to the agreement of the SMEWG. Task Forces for certain action lines may be set up to ensure timely and targeted deliverables.

The ASEAN Secretariat will render assistance in liaising with dialogue partners and donors in mobilising resources, technical assistance and funds required to support Country Champions and the Project Proponent(s) in implementing the respective actions.

² Project Proponent is a country or an organization who takes a leading role of implementing an action line.

3.2. Monitoring and Evaluation

Over the course of 10 years, it is critical to conduct a periodic monitoring and evaluation (Figure 3-1). There are two types of monitoring mechanisms that should be aligned in the Post-2015 SAP SMED:

- Progress Monitoring: Monitoring of action lines against target timeline, budget cost, personnel resources, quality of outputs, and other indicators to ensure the action lines remain on track to deliver expected outputs and to avoid potential failure such as delay of schedule, cost overrun, poor decisionmaking, and the like.
- Achievement Monitoring: Monitoring of the extent of the achievement of the strategic goals to be measured by KPIs in comparison to the base-line data*.

(Note*) It is suggested to conduct a base-line survey in the first year (2016) to have better comparable data for future evaluation of the achievement of the strategic goals, especially for KPIs whose data is not readily available from AMS or multilateral organisations.

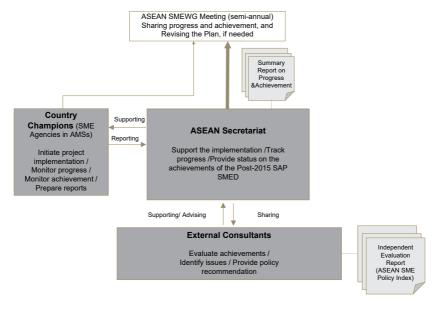


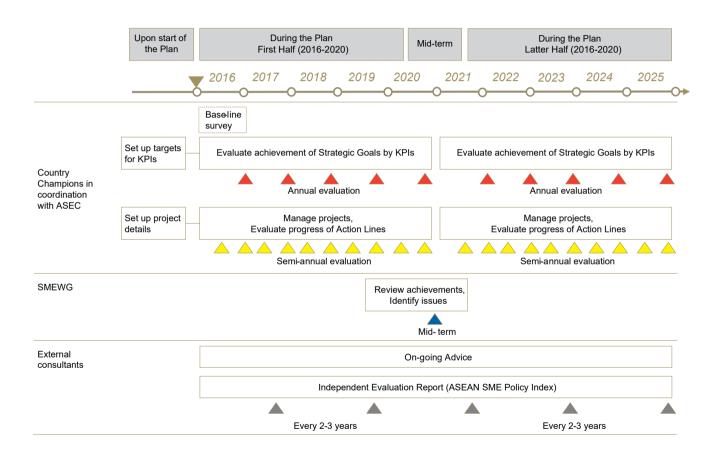
Figure 3-1: Monitoring and Evaluation Scheme

As for the progress monitoring, the Country Champions shall work with members of the SMEWG, the ASEAN Secretariat and/or other organisations who act as Project Proponent(s) to coordinate the monitoring of the progress of the action lines (Figure 3-2).

Prior to the end of the first half of the Plan, SMEWG shall review the mid-term achievement, including the KPI achievements, identify issues including possible plan amendments and update a roadmap for the latter half of the Plan (2021-2025).

ASEAN Strategic Action Plan for SME Development 2016 - 2025

Figure 3-2: Monitoring and Evaluation Cycle



Appendix A.

Definitions of MSMEs in ASEAN Member States

	Brunei Darussalam	Cambodia	Indonesia	Lao PDR ¹			Malaysia	
				Manufacturing	Wholesale & retail	Services	Manufacturing	Services & Others
Micro enterprises								
No. of workers (up to)	< 4	< 10	n/a	<5	<5	<5	< 5	< 5
	Sales Varying	Asset (USD) <	Asset (IDR) < 50 million	Assets (LAK) < 100 million	Assets (LAK) < 150 million	Assets (LAK) < 200 million	Sales (RM)	Sales (RM)
Other criteria (up to)	by sector	50,00¹	Sales (IDR) < 300 million	Sales (LAK) < 400 million	Sales (LAK) < 400 million	Sales (LAK) < 400 million	< 300,000	< 300,000
Small enterprises								
No. of workers (up to)	< 19	< 50	n/a	< 50	< 50	< 50	< 75	< 30
	Sales Varying by sector	Asset (USD)	Asset (IDR) < 500 million	Asset (LAK) < 1,000 million	Asset (LAK) < 1,000 million	Asset (LAK) < 1,000 million	Sales (RM) < 15 million	Sales (RM) < 3 million
Other criteria (up to)		< 250,000	Sales (IDR) < 2,500 milion	Sales (LAK) < 2,000 million	Sales (LAK) < 3,000 million	Sales (LAK) < 1,500 million		
Medium enterprises								
No. of workers (up to)	< 99	< 100	n/a	< 99	< 99	< 99	< 200	< 75
	Sales Varying	Asset (USD)	Asset (IDR) < 10,000 million	Asset (LAK) < 4,000 million	Asset (LAK) < 4,000 million	Asset (LAK) < 6,000 million	Sales (RM)	Sales (RM)
Other criteria (up to)		< 50,	Sales (IDR) < 50,000 million	Sales (LAK) < 4,000 million	Sales (LAK) < 6,000 million	Sales (LAK) < 4,000 million	< 50 million	< 20 million

(Source: ASEAN Member States)

¹ Updated based on the Baseline Survey Report, ASEAN Strategic Action Plan for SME Development 2016-2025

	Myanmar							Singapore ²
	Manufacturing	Labour intensive manufacturing	Wholesale	Retail	Service	Others		
Micro enterprises								
No. of workers (up to)	93	93	n/a	n/a	93	n/a	<10²	n/a
Other criteria (up to)	OR electrical power usage of <3 horsepower ³	OR electrical power usage of <3 horsepower ³	n/a	n/a	OR electrical power usage of <3 horsepower ³	n/a	Asset (PHP) < 3 million	Sales revenue (S\$) ≤ 1 million
Small enterprises								
No. of workers (up to)	< 50	< 300	< 30	< 50 ²	< 50 ²	< 50 ²	<100²	n/a
	Capital < 500m KYAT	Capital < 500 million KYAT	n/a	n/a	n/a	n/a	(2112)	Sales revenue
Other criteria (up to)	n/a	n/a	Sales < 100 million KYAT	Sales < 50 million KYAT	Sales < 100 million KYAT	Sales < 50 million KYAT*)	Asset (PHP) < 15 million	(S\$) ≤ 10 million
Medium enterprises								
No. of workers (up to)	< 300	< 600	< 60	< 60	< 100	< 60	<200²	Number of workers ≤ 200
	Capital < 1,000m KYAT	Capital < 1,000m KYAT	n/a	n/a	n/a	n/a	(5115)	OR
Other criteria (up to)	n/a	n/a	Sales < 300 million KYAT	Sales < 100 million KYAT	Sales < 200 million KYAT	Sales < 100 million KYAT	Asset (PHP) < 100 million	Sales revenue (S\$) ≤ 100 million

(Source: ASEAN Member States)

² Updated based on the Baseline Survey Report, ASEAN Strategic Action Plan for SME Development 2016-2025

Myanmar's The Promotion of Cottage Industries Law provides the definition of "cottage industries" as small scale production, repair, maintenance and service industry by members of a family or by engaging workers or collectively. "Cottage industries" also covers small scale industries which use power which is less than three horsepower or manpower not exceeding nine workers. This criterion does not apply to enterprises in the handicrafts industry, in which the number of workers is not limited.

		Thai	land		Viet l	Nam⁴
	Manufacturing	Wholesale	Retail	Services	Agriculture, forestry, fisheries and industry, and construction	Trade and Service
Micro enterprises						
No. of workers (up to)	n/a	n/a	n/a	n/a	< 10	< 10
Other criteria (up to)	n/a	n/a	n/a	n/a	Annual Revenue or Capital (VND) < 3,000 million	Annual Revenue (VND) < 10,000 million OR Capital (VND) < 3,000 million
Small enterprises						
No. of workers (up to)	< 50	< 25	< 15	< 50	< 100	< 50
Other criteria (up to)	Fix Asset (THB)	Fix Asset (THB)	Fix Asset (THB)	Fix Asset (THB)	Annual Revenue (VND) < 50,000 million	Annual Revenue (VND) < 100,000 million
	< 50 million	< 50 million	< 30 million	< 50 million	OR	OR
					Capital (VND) < 20,000 million	Capital (VND) < 50,000 million
Medium enterprises						
No. of workers (up to)	< 200	< 50	< 30	< 200	< 200	< 100
Other criteria (up to)					Annual Revenue (VND) < 200,000 million	Annual Revenue (VND) < 300,000 million
	Fix Asset (THB) < 200 million	Fix Asset (THB) < 100 million	Fix Asset (THB) < 60 million	Fix Asset (THB) < 200 million	OR	OR
					Capital (VND) < 100,000 million	Capital (VND) < 100,000 million

(Source: ASEAN Member States)

Updated based on Decree No. 39/2018/NĐ-CP dated 11 March 2018, Chapter II (Determination of SMEs)

List of Action Lines (Projects) for each Action under the Strategic Goals⁵

Strategic Goal A) Promote Productivity, Technology and Innovation

Country Champions: Thailand and Viet Nam

						Туре	s of Mea	sures			Path	nway
Desired Outcomes	Actions	Action Lines	Target Timeline	Financial Scheme	Human Capital	Regiona-level Harmonization	Knowledge Sharing / Networking	Information and Technology	Laws and Regulations	Infrastructure	С	ı
A-1) Productivity will be enhanced	A-1-1) Develop enhanced understanding of relevant productivity measures	Study on productivity enhancement and organising public-private dialogues and sectoral roundtables: Conducting studies on productivity, technology, key trends, and policy options in ASEAN with focus on four countries with the cooperation of multilateral organizations Organising public-private dialogues on 'productivity' and 'quality standard' with the cooperation of public, private, and academic sectors Conducting sectoral roundtables with businesses to improve the use of technology and identify drivers of innovation	By 2018				٧				0	0
	A-1-2) Promote capital investment	Identification and promotion of best practices in respect of funding programmes on capital investment and facility leasing	By 2020	V							0	

						Туре	s of Mea	sures			Path	way
Desired Outcomes	Actions	Action Lines	Target Timeline	Financial Scheme	Human Capital	Regiona-level Harmonization	Knowledge Sharing / Networking	Information and Technology	Laws and Regulations	Infrastructure	С	ı
	A-1-3) Improve production management skills	Sharing best practices/standards of basic 'productivity' and 'quality' for micro enterprises (Strengthening micro enterprises) including on appropriate technology adoption among SMEs to support higher production capability in focused industries.	By 2017				√					0
	A-2-1)	Sharing of regional and global best practices of industrial cluster development.	By 2017				V				0	
A-2)	Enhance industrial linkage among SMEs and between SMEs and large enterprises including MNCs	Developing concepts of special industrial parks/zones to foster focus industries where both SMEs and MNCs can build partnerships	By 2023							√	0	
Industry clusters will be enhanced	A-2-2) Promote technology and build capabilities to foster industry clustering	Creation of incentive programmes or awards for MNCs/large enterprises to train local SMEs (suppliers, dealers, etc.) to enable technology transfer to local SMEs (national-level implementation)	By 2020	V							0	

						Туре	s of Mea	sures			Path	iway
Desired Outcomes	Actions	Action Lines	Target Timeline	Financial Scheme	Human Capital	Regiona-level Harmonization	Knowledge Sharing / Networking	Information and Technology	Laws and Regulations	Infrastructure	С	1
		Enhancement of incentives for innovation awards and knowledge-based creative and green industries (national-level implementation)	By 2021	1							0	
A-3) Innovation will be promoted as a key competitive advantage	A-3-1) Promote key technology usage and its application to business for innovation	Creation of knowledge platform and incentives for fostering manufacturing and knowledge-based industries by leveraging on the ABINet platform: Providing knowledge on production technology for manufacturers Providing knowledge on different levels of innovation (e.g. product innovation, process innovation, etc.) Encouraging research collaboration for knowledge-based creative industries Promoting adoption of green initiatives and technology processes to business and manufacturing (including tax incentive)	By 2020	1			٧				0	0
		Developing capacity building programmes on Intellectual Property Rights (IPR) awareness and commercialisation for SMEs (national-level implementation)	By 2018		V						0	
		Promotion of post Geographical Indications (GI) programmes for SME GI associations to promote commercialisation (national-level implementation)	By 2022				√				0	
		Strengthening existing Technology Transfer Centres with the aim of being able to commercialise new products	By 2025							√		0

						Туре	s of Mea	sures			Path	nway
Desired Outcomes	Actions	Action Lines	Target Timeline	Financial Scheme	Human Capital	Regiona-level Harmonization	Knowledge Sharing / Networking	Information and Technology	Laws and Regulations	Infrastructure	С	1
	A-3-2)	Development of an on-line interactive platform for ASEAN business incubation network (ABINet) for exchange of ideas and information	By 2017					V			0	
	Enhance information on innovation support services	Promotion of collaboration between creative industry agencies and SMEs/entrepreneurs to advance the skills of knowledge- based creative industries supported by the use of IT-based capacity	By 2022					V			0	
	A-3-3)	Setting up a network programme for the promotion of joint collaboration among SMEs, large enterprises and academia	By 2018				√				0	
	Enhance business- academia collaboration	Establishment of programmes for universities to share their facilities with SMEs	By 2020							V	0	

ASEAN Strategic Action Plan for SIME Developme

Strategic Goal B) Increase Access to Finance Country Champions: Malaysia and Lao PDR

						Туре	s of Mea	sures			Path	nway
Desired Outcomes	Actions	Action Lines	Target Timeline	Financial Scheme	Human Capital	Regiona-level Harmonization	Knowledge Sharing / Networking	Information and Technology	Laws and Regulations	Infrastructure	С	ı
		Conducting roundtable discussions between SMEs, regulatory agencies, and financing institutions to share current issues on access to finance, such as credit rating, credit scoring, credit bureau, secured transaction law, microfinance, SMEs focused lending, intercompany credits (accounts receivable, promissory notes, factoring, Small Debt Resolution Scheme), etc.	By 2018				٧				0	0
B-1) Institutional framework for access to finance will be developed and enhanced	B-1-1) Improve understanding and strengthen conventional financing infrastructure	Facilitating AMS to develop credit rating system (follow up project of "Developing an ASEAN Benchmark for SME Credit Rating Methodology") Implementation of a national-level information system in each AMS based on the ASEAN benchmark methodology Developing a regional network platform to link national-level information systems	By 2025				1				0	0
		3. Developing policy options in collaboration with relevant sectoral bodies to enhance conventional financing such as credit guarantee scheme and trade finance > Study on the current status and the best practices of SMEs' access to traditional financing using SME Scorecard, etc. > Preparation of a framework for institutional scheme to implement credit guarantee	By 2025						V		0	

						Туре	s of Mea	sures			Path	hway
Desired Outcomes	Actions	Action Lines	Target Timeline	Financial Scheme	Human Capital	Regiona-level Harmonization	Knowledge Sharing / Networking	Information and Technology	Laws and Regulations	Infrastructure	С	ı
	B-1-2) Improve policy environment and measures to foster alternative financing through increasing	Study on policy options and good practices for equity finance and alternative financing for SMEs and startups and organisation of roundtables with various stakeholders, in collaboration with relevant sectoral bodies: Conducting studies on policy options and good practices for equity finance and alternative financing for SMEs and start-ups Conducting roundtables between SMEs, regulatory agencies, and financing institutions to share best practices of alternative and non-conventional financing	By 2018				√				0	0
	availability of diversified sources of private financing	Organising business matching events of local SMEs and investors (including angel investors, venture capital companies, BOP (Base of the Pyramid) fund, individual, etc.) (national-level implementation)	By 2020				V				0	0
		Develop alternative financing frameworks and on-line interactive platform (national-level implementation)	By 2023				√		√		0	0
	B-1-3) Strengthen export financing facilities	Promotion of trade finance such as trade credit, export- oriented loan insurance, and factoring by leading financial institutions (national-level implementation)	By 2025						√		0	

EAN Strategic Action Plan for SME Development	2000						
	Development	SME	for	Plan	Action	rategic	N St
25	25						

						Туре	s of Mea	sures			Path	nway
Desired Outcomes	Actions	Action Lines	Target Timeline	Financial Scheme	Human Capital	Regiona-level Harmonization	Knowledge Sharing / Networking	Information and Technology	Laws and Regulations	Infrastructure	С	ı
B-2)	B-2-1)	Sharing best practices to facilitate the adoption of accounting rules, guidelines, and schemes for MSMEs	By 2020				√				0	0
Financial inclusion and literacy will be promoted, and the ability of MSMEs	Enhance outreach to promote financial inclusion to increase	Developing micro financing programmes for micro enterprises (Strengthening micro enterprises) (national-level implementation)	By 2020				√		√			0
to engage in the financial system will be enhanced	access to both conventional and alternative financing	Creation of interactive on-line platform on a range of financial support available to MSMEs to minimize information gap (ASEAN SME Service Centre)	By 2018					V			0	0

Strategic Goal C) Enhance Market Access and Internationalization

Country Champions: Singapore and Thailand

						Туре	s of Mea	sures			Path	iway
Desired Outcomes	Actions	Action Lines	Target Timeline	Financial Scheme	Human Capital	Regiona-level Harmonization	Knowledge Sharing / Networking	Information and Technology	Laws and Regulations	Infrastructure	С	1
C-1) Support schemes for market access and integration into the global supply chain will be further developed	C-1-1) Increase information on regional and global market access and opportunities	Promoting and increasing outreach on benefits of AEC to SMEs Development of additional sets of information manuals on the AEC Conducting outreach events on the market opportunities on AEC at national and regional levels Collaborating with ASEAN Business Councils/business associations to propagate information on AEC effectively and promote key messages on SMEs and market opportunities to enhance private sector collaboration	By 2017				٧				0	0
		Enhancement of information on markets, FTAs, and potential partners (ASEAN SME Service Centre)	By 2018					√			0	

						Туре	s of Mea	sures			Path	iway
Desired Outcomes	Actions	Action Lines	Target Timeline	Financial Scheme	Human Capital	Regiona-level Harmonization	Knowledge Sharing / Networking	Information and Technology	Laws and Regulations	Infrastructure	С	ı
	C 1 2)	Facilitation of networking and partnership between SMEs and large enterprises/MNCs Strategic networking among SMEs, MNCs to enhance participation into the global supply chain through on-line platform and business matching Development of mentor and mentee programmes between MNCs/large enterprises/SMEs	By 2018				√				0	
	C-1-2) Promote partnership with MNCs / large enterprises to increase market access and opportunities	Support for business matching and partnerships Organising trade fairs/events to support business matching and partnerships between MNCs and local SMEs Organising networking and business matching events for SME CEOs and regional business leaders in the focused industries	By 2019				√				0	
		Establishment and promotion of 'Digital Service Hub' that will enhance trade supply chain and also improve the competitiveness of ASEAN SMEs in a low-cost manner	By 2021					V			0	
	C-1-3) Enhance the use of e-commerce	Promoting the development and utilisation of e-commerce platforms to encourage expansion of SMEs	By 2020					V			0	0
		Sharing model strategies on international standards for SMEs to be integrated into the global supply chain	By 2016				1				0	
	C-1-4) Promote adoption of international standard of quality to facilitate	Cooperation with ASEAN Consultative Committee on Standards and Quality (ACCSQ) to drive greater awareness and adoption of international standards.	By 2020		V						0	
	market access	Providing support for export in relation to adoption of international certification (national-level implementation)	By 2025						1		0	

						Туре	s of Mea	sures			Path	iway
Desired Outcomes	Actions	Action Lines	Target Timeline	Financial Scheme	Human Capital	Regiona-level Harmonization	Knowledge Sharing / Networking	Information and Technology	Laws and Regulations	Infrastructure	С	1
		Facilitating the utilisation of Rules of the Origin (ROO) and ASEAN self-certification scheme for exports	By 2019						√		0	
C-2) Export capacity will be promoted	C-2-1) Establish mechanisms to help SMEs increase	Increase provision of advisory services/ information on market expansion (both local and global) by local banks, chambers of commerce, etc. (national-level implementation)	By 2018				√				0	
F	exports	Establishment of export clinics for SMEs in each AMS (national-level implementation)	By 2020				V				0	

ASEAN Strategic Action Plan for SME Developm

Strategic Goal D) Enhance Policy and Regulatory Environment

Country Champions: Cambodia and Indonesia

						Туре	s of Mea	sures			Path	nway
Desired Outcomes	Actions	Action Lines	Target Timeline	Financial Scheme	Human Capital	Regiona-level Harmonization	Knowledge Sharing / Networking	Information and Technology	Laws and Regulations	Infrastructure	С	1
D-1) Inter and intragovernmental cooperation in terms of policy and regulation will be enhanced D-1-1) Strengthen the coordination mechanism between public agencies responsible for MSMEs	Strengthen the	Establishment of high level coordination mechanism between agencies with responsibilities for MSMEs Establishment of designated executing MSMEs agency with an effective and empowered coordination and monitoring role Conducting policy workshop on orchestrated MSME assistance programmes on a regional basis	By 2017				V				0	0
	mechanism between public agencies	Development of comparable MSME statistics through annual business surveys for KPI monitoring	By 2020				V				0	0
	responsible for MSMEs	Capacity building of policy-makers for effective and mutual intra- and inter-governmental cooperation and coordination in terms of policy and regulation and good governance issues (national-level implementation)	By 2025		√						0	0

	Actions					Туре	s of Mea	sures			Path	nway
Desired Outcomes		Action Lines	Target Timeline	Financial Scheme	Human Capital	Regiona-level Harmonization	Knowledge Sharing / Networking	Information and Technology	Laws and Regulations	Infrastructure	С	1
		Creation of a MSME development programme based on an inter-governmental cooperation and coordination that will become a reference for regional alignment and improvement of national policies and regulation (national-level implementation)	By 2019				V				0	0
align na develop with the	D-1-2) Develop strategies to align national MSME development strategies with the regional	Developing MSME policy and implementation guidelines for intra-and inter-governmental cooperation and coordination in policy and regulation: Organising policy workshops on orchestrated assistance programmes on a regional basis Publication of guidelines/handbook on good practices of MSME policy	By 2017				V				0	0
	with the regional strategies	3. Publication of an updated ASEAN SME Policy Index and country reports. > Follow up on the existing SME Policy Index research (2014 version) > Conducting SME policy reviews in pilot countries > Publishing the Post-2	Every 3 years				√				0	0

						Туре	s of Mea	sures			Path	hway
Desired Outcomes	Actions	Actions Action Lines		Financial Scheme	Human Capital	Regiona-level Harmonization	Knowledge Sharing / Networking	Information and Technology	Laws and Regulations	Infrastructure	С	
D-2) MSMEs' interests will be promoted and involvement in the decision-making processes will be enhanced	D-2-1) Advocate and promote MSME participation in policy formulation	Establishment of dedicated national MSMEs laws in all AMS and regional cooperation agreement on MSMEs where applicable: Exploring the feasibility of an ASEAN cooperation agreement on MSMEs Capacity building for MSMEs associations and civil society organisations in participatory policy/ decision-making Developing an interactive policy making (IPM) tool by using on-line advocacy for policy dissemination to MSMEs and questionnaires to MSMEs owners to identify key issues	By 2020		٧			٧	٧		0	0
		Survey and data collection of the micro enterprises for inclusive economic development (Strengthening micro enterprises)	By 2020				V					0
		Dissemination and advocacy about regulations on business formation and provision of information on available MSMEs support to informal business owners	By 2016				V				0	0
D-3	D-3-1)	Establishment of one-stop MSMEs centre in each AMS (national-level implementation)	By 2019				V				0	0
Obtaining of permits and business permit registration will be streamlined system	Establish a sound system and streamline permit and registration to enable less costly	Establishment and adoption of ASEAN benchmarks for starting business (registration), gaining construction permits, and registering property	By 2017				V				0	0
	and faster business formation	Development of ASEAN accelerator toolkits and on-line application and registration for business start-ups	By 2017					V			0	0
		Capacity building of policy-makers in designing and improving business registration and license such as simplification of business registration procedure through utilization of IT	By 2017		V			V			0	0

Strategic Goal E) Promote Entrepreneurship and Human Capital Development Country Champions: Brunei Darussalam, the Philippines and Myanmar

				Types of Measures							Path	hway
Desired Outcomes	Actions	Action Lines	Target Timeline	Financial Scheme	Human Capital	Regiona-level Harmonization	Knowledge Sharing / Networking	Information and Technology	Laws and Regulations	Infrastructure	С	ı
		1. 1. Review and assessment of adoption of the common entrepreneurship curriculum	By 2017		V						0	0
		2. 2. Development and maintenance of the ASEAN On-line SME Academy	By 2018		V							0
E-1) Entrepreneurial	E-1-1)	3. 3. Establishment of ASEAN-wide internship scheme/post-study programmes in business/entrepreneurship	By 2021		V						0	0
education and learning programmes to be will be instituted	Promote entrepreneurial education	4. 4. Capacity building of teachers for entrepreneurial learning programmes	By 2025		V						0	0
56 mondas		5. 5. Provision of incentives to private service providers for entrepreneurship education	By 2025	√							0	0
		6. 6. Accreditation of entrepreneurial learning programmes in educational programmes	By 2025						√		0	0

						Туре	s of Mea	sures			Path	nway
Desired Outcomes Actions		Action Lines		Financial Scheme	Human Capital	Regiona-level Harmonization	Knowledge Sharing / Networking	Information and Technology	Laws and Regulations	Infrastructure	С	1
and/or technical skills of women and youth entering into the workforce E-2) Human capital development for MSMEs will be enhanced especially for women and youth E-2-2) Provide a platform t promote and facilitat	E-2-1)	1. 1. Development of common curriculums specifically designed for advanced industries in collaboration of international institutions (through e-learning via the ASEAN On-line SME Academy)	By 2019		V						0	0
	Enhance management and/or technical skills of women and youth entering into the	Establishment of vocational training and counseling centres for micro enterprises, women and youth in collaboration with the private sector (Strengthening micro enterprises) Development of Technical Vocational Education and Training (TVET) programmes in the focus industries to meet industry needs in collaboration with private sector Establishment of SME technical training centres for updating operational efficiency through on-the-job training (OJT)	By 2025		V							0
	,	Promotion and convening of the ASEAN women entrepreneurs Annual public-private dialogue on the promotion of women in the workforce Award for outstanding MSMEs, particularly those successful in penetrating international markets in conjunction with the annual ASEAN awards	By 2018			٧	V				0	0
	promote and facilitate women's participation in MSMEs 2. Promotion market ac > Empc > Capai packe > Suppo	 Capacity building, market access, branding, and packaging 	By 2020		V						0	0

Appendix C.

Cross-cutting Action Lines

Updating of the ASEAN SME Service Centre

Strategic Goal	Action	Action line	Time frame	lead Country
B) Increase Access to Finance	B-2-1) Enhance outreach to promote financial inclusion to increase access to both conventional and alternative financing	Creation of interactive online platform on a range of financial supports available to SMEs to minimize information gap	2018	Malaysia, Lao PDR
C) Enhance Market Access and Internationalization	C-1-1) Increase information on the regional and global market access and opportunities	Enhancement of information on markets, FTAs, and potential partners	2018	Singapore, Thailand

Tax and other financial incentive schemes

Strategic Goal	Action	Action line	Target Timeline	lead Champion
A) Promote Productivity, Technology and Innovation	A-1-2) Promote Capital Investment	Identification and promotion of best practices in respect of funding programmes on capital investment and facility leasing	By 2020	
	A-2-2) Promote technology and build capabilities to foster industry clustering	Creation of incentive programmes or awards for MNCs/large enterprises to train local SMEs (suppliers, dealers, etc.) to enable technology transfer to local SMEs (National-level implementation)	By 2020	
	A-3-1) Promote key technology usage and its application to business for innovation 1. Enhancement of incentives for ASEAN SME innovation awards and knowledge- based creative and green industries. (National-level implementation)		By 2021	Thailand, Viet Nam
		Creation of knowledge platform and incentives for fostering manufacturing and knowledge-based industries by leveraging on the ABINet platform: Promoting adoption of green initiatives and technology processed to business and manufacturing (including tax incentive)	By 2020	
E) Enhance Policy and Regulatory Environment	E-1-1) Promote entrepreneurship education	Provision of incentives to private service providers for entrepreneurship education	2025	Brunei Darussalam, Philippines and Myanmar

Strengthening for the Sustainability of Micro enterprises

Strategic Goal	Action	Action line	Target Timeline	lead Champion
A) Promote Productivity, Technology and Innovation	A-1-3) Improve production management skills	Sharing best practices / standards of basic 'productivity' and ' quality' for micro enterprises	By 2017	Thailand, Viet Nam
B) Increase Access to Finance	B-2-1) Enhance outreach to promote financial inclusion to increase access to both conventional and alternative financing	Developing micro financing programmes for micro enterprises (National-level implementation)	By 2020	Malaysia, Lao PDR
D) Enhance Policy and Regulatory Environment	D-2-1) Advocate and promote MSME participation in policy formulation	Survey and data collection of the micro enterprises for inclusive economic development	By 2020	
	D-3-1) Establish a sound system and streamline permit and registration to enable less costly and faster business formation	Dissemination and advocacy about regulation on business formation and provision of information on available MSME support to informal business owners	By 2016	Indonesia, Cambodia
E) Promote Entrepreneurship and Human Capital Development	E-2-1) Enhance management and/ or technical skills of women and youth entering into the workforce	Establishment of vocational training and counselling centres for micro enterprises, woman and youth in collaboration with the private sector	2025	Brunei Darussalam, Philippines and Myanmar







www.aseansme.org